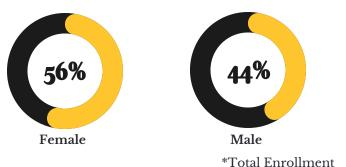
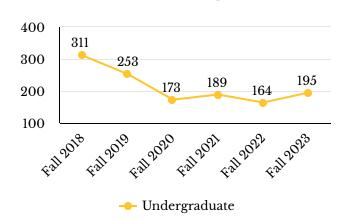


*Based on credits earned

Gender




First Time In College



67% Retention of First Year to Second Year FTIC Students** **Fall 2022 to Fall 2023

Total Fall Enrollment



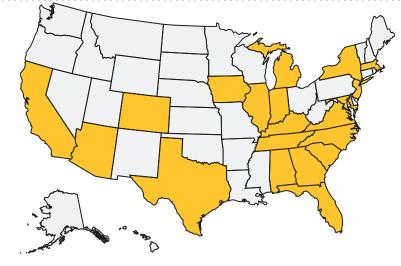
Applied Health Sciences

Arts &

Business

Education

*59 Students Undeclared



Residency

Represented 10 **Countries**

3% International

19%Out-of-State

78% In-State

Demographics

41% Students of color 42% Athletes

89% Full Time

Part Time